
The product information in this catalog is for reference only. Please request the Engineering Drawing for the most current and accurate design information. All non-RoHS products have been discontinued, or will be discontinued soon. Please check the products status on the Hirose website RoHS search at www.hirose-connectors.com, or contact your Hirose sales representative.

0.6mm Pitch Stacking Height 3mm to 16mm Connector

FX8C Series

FX8, FX8C Series

FX8 Series



Note that FX8 series and FX8C series are not mated with each other.

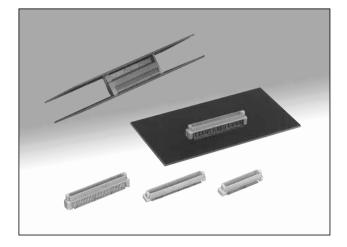
Features

- 1. Stacking Height 3mm to 16mm available The board to board stacking height can correspond to 3mm~16mm.
- SMT Coplanarity
 The coplanarity of the SMT solder area lead is maintained at
 the high accuracy of less than 0.1mm.
- 3. Mating Guide

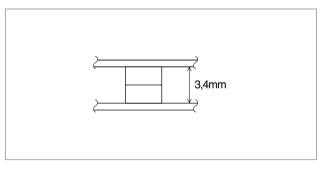
The very small and guide rib is provided, and secures ± 0.6 mm self-alignment, considering the mating operativity into accounts.

4. Mis-insertion Prevention

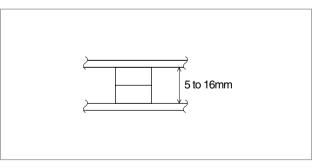
The boss prevents mis-insertion in the board to cause due to the boss position and boss diameter.



Stacking Height 3,4mm-FX8 Series



Stacking Height 5 to 16mm-FX8C Series



Applications

Note pc, business equipments, which require miniaturization or light-weight

The product information in this catalog is for reference only. Please request the Engineering Drawing for the most current and accurate design information. All non-RoHS products have been discontinued, or will be discontinued soon. Please check the products state stat

FX8 Series

Product Specifications

Rating	Current rating 0.4A Voltage rating 100V AC	Operating Temperature Range -55°C to Operating Humidity Range 40% to		Storage Temperature Range -10°C to +60°C Note 2. Storage Humidity Range 40% to 70%		
Item	Spe	ecification	Condition			
1. Insulation Resistance	1000M ohms min		250V DC			
2. Withstanding voltage	No flashover or insulation	on breakdown.	300V AC/1 minute			
3. Contact Resistance	45m ohms max.		100mA			
4. Vibration	No electrical discontinu	ity of 1μ s or more	Frequency: 10 to 55 Hz, single amplitude of 0.75 mm, 2 hours in each of the 3 directions.			
5. Humidity (Steady state)	Contact resistance: 55m ohms ma	x.: Insulation resistance: 100M ohms mir	96 hours at temperature of 40°C and humidity of 90% to 95%			
			(-55℃: 30 minutes, 15 to 35℃: 2 to 3 minutes			
6. Temperature Cycle	Contact resistance: 55m onms ma	x.: Insulation resistance: 100M ohms mir	85°C: 30 minutes, 15 to 35°C: 2 to 3 minutes) 5 cycles			
7. Durability (Mating/un-mating)	Contact resistance: 55m	ohms max.	50 cycles			
0. Desistance to Coldesing baset	No defermation of assure		Reflow: At the recommended temperature profile			
8. Resistance to Soldering heat	No deformation of comp	onents affecting performance	Manual soldering: 360°C for 5 seconds			

Note 1: Includes temperature rise caused by current flow.

Note 2: The term "storage" refers to products stored for long period of time prior to mounting and use. Operating Temperature Range and Humidity range covers non conducting condition of installed connectors in storage, shipment or during transportation. Note 3: Information contained in this catalog represents general requirements for this Series. Contact us for the drawings and specifications for a

Note 3: Information contained in this catalog represents general requirements for this Series. Contact us for the drawings and specifications for a specific part number shown.

Material

Part	Material	Fin	Finish Remarks		
Insulator	PPS	Light	brown	UL94V-0	
Header Contact	Phosphor bronze	Contact area Lead area	Gold plated Tin (Note 2)		
Receptacle Contact	Phosphor bronze	Contact area Lead area	Gold plated		

Note 1: Slight variations in color of the plastic compounds do not affect form ,fit or function of the connector. Note 2: FX8-*P-SV is gold plated.

Ordering Information

•Single Product

- SV 120 P FX8 (92) 2 ß Series Name : FX8 5 Product height variation None...Standard (Minimum low profile) Number of Contacts :60, 80, 90, 120, 140 1:+1mm Connector type P: Header 6 Package Form S: Receptacle None,(71) : Tray package product Contact type SV : Board vertical type (21),(91) : Tube packaging product (22),(92) : Emboss tape package product

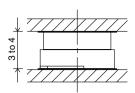
*The embossed tape packaging product is prepared for all number of contacts, except for 140 contacts.

The product information in this catalog is for reference only. Please request the Engineering Drawing for the most current and accurate design information. All non-Rolls xo, we see the second second

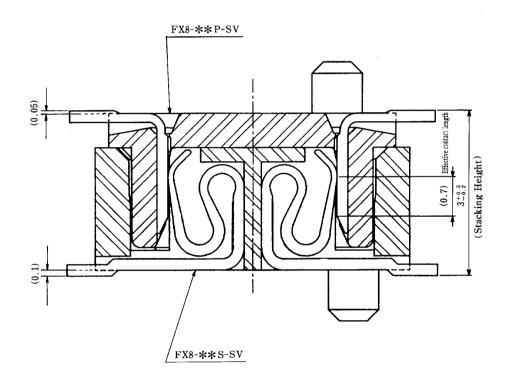
Stacking Height Variation

•Single Product

	FX8-**P-SV	FX8-**P-SV1
FX8-**S-SV	3mm	4mm



Mating Sectional View

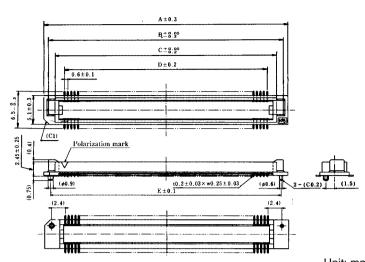


(The above illustration represents the stacking height 3mm type.)

The product information in this catalog is for reference only. Please request the Engineering Drawing for the most current and accurate design information. All non-RoHS products have been discontinued, or will be discontinued soon. Please check the products state of the Robinse category of the

■Header [FX8-**P-SV]





Unit: mm

Part Number	CL No.	Number of Contacts	А	В	С	D	Е	Tube packaging Quantity (Pieces)	RoHS
FX8- 60P-SV(92)	578-0001-6-92	60	24.60	23.00	20.70	17.40	22.20	21	
FX8- 80P-SV(92)	578-0003-1-92	80	30.60	29.00	26.70	23.40	28.20	17	
FX8- 90P-SV(92)	578-0004-4-92	90	33.60	32.00	29.70	26.40	31.20	15	
FX8-100P-SV(92)	578-0005-7-92	100	36.60	35.00	32.70	29.40	34.20	14	YES
FX8-120P-SV(92)	578-0006-0-92	120	42.60	41.00	38.70	35.40	40.20	12	
FX8-140P-SV(92)	578-0007-2-92	140	48.60	47.00	44.70	41.40	46.20	10	

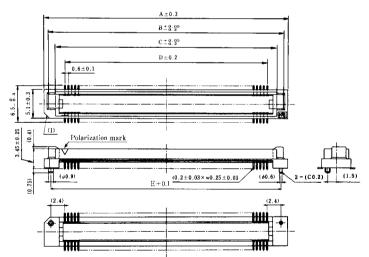
** 71 : Tray packaging product, 91: Tube packaging product, 92: Embossed tape packaging product

Note 1: To order the tube packaging product, determine a quantity for delivery, multiplying the tube packaging product by an integer.

Note 2: The embossed tape package product is prepared for all number of contacts, except for 140 contacts. In addition, the product will be procured by the reel unit at 1 reel = 1000 pieces. Please refer to the delivery form item on page A172 for details.

Note 3: Tray packaging product is not for board placement with automatic equipment.





Unit: mm

Part Number	CL No.	Number of Contacts	А	В	С	D	E	Tube packaging Quantity (Pieces)	RoHS
FX8- 60P-SV1(92)	578-0041-0-92	60	24.60	23.00	20.70	17.40	22.20	21	
FX8- 80P-SV1(92)	578-0043-6-92	80	30.60	29.00	26.70	23.40	28.20	17	
FX8- 90P-SV1(92)	578-0044-9-92	90	33.60	32.00	29.70	26.40	31.20	15	VEO
FX8-100P-SV1(92)	578-0045-1-92	100	36.60	35.00	32.70	29.40	34.20	14	YES
FX8-120P-SV1(92)	578-0046-4-92	120	42.60	41.00	38.70	35.40	40.20	12	
FX8-140P-SV1(92)	578-0047-7-92	140	48.60	47.00	44.70	41.40	46.20	10	

** 71: Tray packaging product, 91: Tube packaging product, 92: Embossed tape packaging product

Note 1: To order the tube packaging product, please determine a quantity for delivery, multiplying the tube package product by an integer.

Note 2: The embossed tape package product is prepared for the entire number of contacts, except for 140 contacts. In addition, the product will be sold by the reel unit when 1 reel = 1000 pieces. Please refer to the delivery form item on page A172 for details.

Note 3: Tray packaging product is not for board placement with automatic equipment.

The product information in this catalog is for reference only. Please request the Engineering Drawing for the most current and accurate design information. All non-Rolf xadirx are series and which reference only and the second at the second at the second at the second

Receptacle A ± 0.3 B * 0.2 [FX8-**S-SV] C * 8.2 $D \equiv \vartheta$. 2 0.6±0.1 111 i é é é Polarization mark (Back side) t0.2±0.03×w0.25±0.03 (\$0.6) (\$0.9) E±0. (9.4 (24

Unit: mm

(1.8)

Part Number	CL No.	Number of Contacts	А	В	С	D	Е	Tube packaging Quantity (Pieces)	RoHS
FX8-060S-SV(22)	CL578-0201-5-22	60	24.60	23.05	20.80	17.40	22.20	21	
FX8-080S-SV(22)	CL578-0203-0-22	80	30.60	29.05	26.80	23.40	28.20	17	
FX8-090S-SV(22)	CL578-0204-3-22	90	33.60	32.05	29.80	26.40	31.20	15	VEO
FX8-100S-SV(22)	CL578-0205-6-22	100	36.60	35.05	32.80	29.40	34.20	14	YES
FX8-120S-SV(22)	CL578-0206-9-22	120	42.60	41.05	38.80	35.40	40.20	12	
FX8-140S-SV(22)	CL578-0207-1-22	140	48.60	47.05	44.80	41.40	46.20	10	

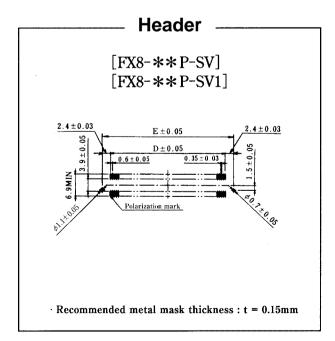
** None : Tray packaging product, 21: Tube packaging product, 22: Embossed tape packaging product

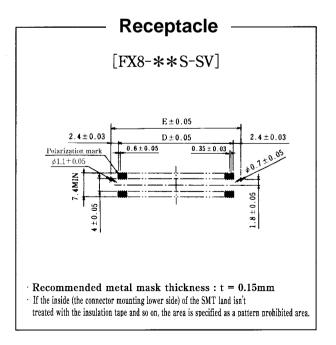
Note 1 : To order the tube packaging product, determine a quantity for delivery, multiplying the tube packaging product by an integer.

Note 2 : 0The embossed tape package product is prepared for the entire number of contacts, except for 140 contacts. In addition, the product will be sold per reel when 1 reel = 1000 pieces. Please refer to the delivery form item on page A172 for details.

Note 3 : Tray packaging product is not for board placement with automatic equipment.

●PCB mounting pattern







Connector Precautions for use

1. Tolerance Clearance on Mating Side

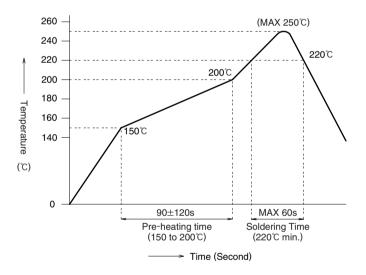
The effective contact length of the product is set to 0.7mm. Please use the product so as to set the clearance to less than 0.2mm between the header and the receptacle in the mating process.

- 2. Fixation between Mounting Boards The very low profile and compact product, so never fix the connector between boards by mating force only
- 3. Stacking Height Tolerance for Mating

Stack 3mm	3 ^{+0.3} _{-0.2} mm
Stack 4mm	4 $^{+0.3}_{-0.2}$ mm

Note: Please Note that the above stacking tolerance doesn't include the solder paste thickness.

4. Mounting Temperature Profile (Reference)



HRS test conditions

Test boardGlass epoxy 161mm×100mm×1.6mm thick						
Solder method	:Reflow					
Solder composition	:Paste,					
	96.5%Sn/3%Ag/0.5%Cu					
Metal mask	: 0.15mm thick					
Reflow cycles	: 2 cycles					

The temperature profile is based on the above conditions.

In individual applications the actual temperature may vary, depending on solder paste type, volume/thickness and board size/thickness. Consult

your solder paste and equipment manufacturer for specific recommendations.

The product information in this catalog is for reference only. Please request the Engineering Drawing for the most current and accurate design information. All non-Roll x8, www.hirose-connectors.com, or contact your Hirose sales representative.

Packaging Type

Packaging Type	Number of contacts	60 contacts	80 contacts	90contacts	100 contacts	120 contacts	140 contacts			
	Product Pieces	21 pieces	17 pieces	15 pieces	14 pieces	12pieces	10pieces			
Tube packaging	Unit Packaged Sales	Deliver multiplying product pieces (60 contacts: 21, 42)								
	Tube Total Length	Tube Total Length 550mm±2mm								
	Tape Width	44mm	44mm	44mm	56mm	56mm	72mm			
	Product Pitch	12mm								
Embossed Tape Packaging	Emboss Reel Diameter	Refer to the table on catalog page A173.								
	Product Pieces	1000 pieces per reel								
	Unit Packaged Sales	Per reel								

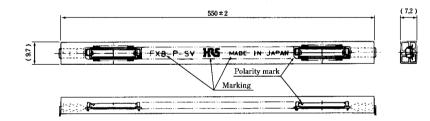
*The above packaging describes about the single product only.

In addition, the packaging of the two-piece connection product is packaged by tray.


Packaging Specification

[Tube packaging]

●Header [FX8-**P-SV (91)] [FX8-**P-SV1 (91)]

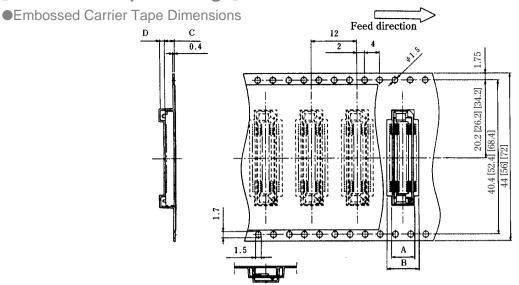


●Receptacle [FX8-**S-SV (21)]



The product information in this catalog is for reference only. Please request the Engineering Drawing for the most current and accurate design information. All non-RoHS products have been discontinued, or will be discontinued soon. Please check the products states of the bigger of

[Embossed Tape Package]

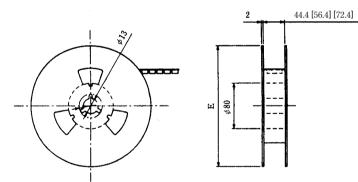


*The above pattern represents the receptacle connector case.

						Unit: mm		
P/S	Product No.	A	В	С	D	E		
Header	FX8-**P-SV (92)	5.5	7.9	3.2	12	\$ 330		
Header	FX8-**P-SV1 (92)	5.5	1.5	4.2		\$ 360		
Receptacle	FX8-**S-SV (22)	6.0	8.4	2.6		\$ 330		

** : Number of Contacts

Reel Dimensions (FREE)



Termination section End Contact area Installation area: Leader area (400mm min.) (The product includes 1000 pieces.) Space Emboss tape Space Cover tape (More than 10 pockets) (10 pockets min.)